ENJOYING COD'SGIFTS

BY CHERIE NOEL



Enjoying God's Gifts - Student Manual

First Edition by Cherie Noel

Copyright © 1990, 2004, 2010, 2023 by Positive Action for Christ, Inc. P.O. Box 700, 502 W. Pippen Street, Whitakers, NC 27891

All rights reserved. No part may be reproduced in any manner without permission in writing from the publisher.

positiveaction.org

Fourth Edition, 2023

Second Printing, 2024 Printed in the United States of America ISBN: 978-1-59557-356-8

Illustration

Julie Dickerson

Fourth Edition Writing and Revision

Jim Lord

Consulting and Contributions

Helen Boen, Michelle Harris, Christa Lord, Jennifer Mason, Miya Nakamura, Brent Niedergall, Stephanie Smith

Additional Graphics and Design

Shannon Brown, Jim Lord, Jesse Snow

Map imagery derived from maps copyright © 2019, Map Resources.

Published by



CONTENTS

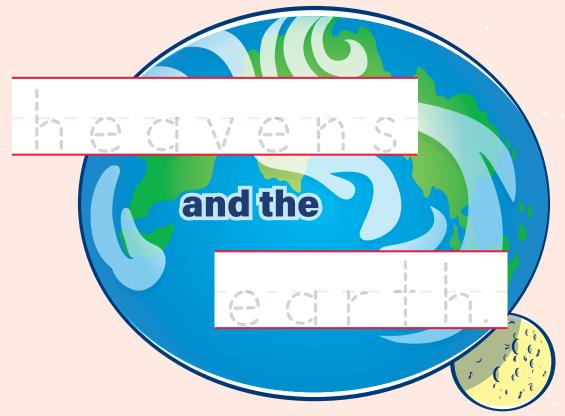
	UNITI		UNIIS
1	God Creates Light5	22	God Promises a Savior 77
2	God Creates the World8	23	Jesus Is Born80
3	God Creates Animals11	24	Jesus Is Worshiped83
4	God Creates People14	25	Jesus Grows Up86
5	God Offers Work and Rest. 17	26	Jesus Is Tempted89
6	God Gives Rules 20	27	Jesus Calls Disciples 92
	UNIT 2		UNIT 6
7	God Rescues Noah25	28	Jesus Feeds Many People . 97
8	God Calls Abraham28	29	Jesus Controls the Sea 100
9	God Cares for Jacob 31	30	Jesus Cares for Children 103
10	God Stays with Joseph 34	31	Jesus Heals People106
	UNIT 3	32	Jesus Teaches with Stories 109
-	God Gives Children	33	Jesus Is Crucified 112
Ш	to Hannah39	34	Jesus Rises from the Dead. 115
12	God Speaks to Samuel42	35	Review
13	God Chooses David45		Llumana Lumina 105
14	God Gives Victory to David48		Hymn Lyrics
15	God Gives a Friend to David. 51		Scripture Memory143
16	Review		
	Unit 4		
17	God Cares for Elijah59		
18	God Listens to Elijah62		
19	God Brings Elijah to Heaven 65		
20	God Judges King Joash68		
21	God Blesses King Josiah 71		

LESSON 1 GOD CREATES LIGHT

1-A WHO IS GOD?

Trace the words to finish the sentence.

In the beginning, God created the ...



Circle the words that describe God. Cross out the words that do not describe God.

In the Bible, we learn that God is ...

GOOD

LOVING

SCARED

SMALL

POWERFUL

BAD

1-B THE FIRST DAY



Complete the sentences with the words below.

light God

- In Genesis, we read about what made on the first day.
- He said, "Let there be there was light.





For each sentence, mark all the correct endings.



In the day, I can

- learn and play.
- feel the sun.
- see stars in the sky.

At night, I can . . .


- go to sleep.
- see butterflies flying.
- see stars in the sky.



1-C GOD'S MANY GIFTS

God created many wonderful gifts. Every good gift comes from God.

Match each gift with the best picture. Write the letters in the boxes.






Draw another gift from God.

LESSON 2 GOD CREATES THE WORLD

2-A THE SECOND AND THIRD DAYS

- - Follow the instructions to color the picture.
 - Color the sea blue.
 - Leave the clouds white.
 - Color the sky orange.





Nraw a line from each word to the matching picture.

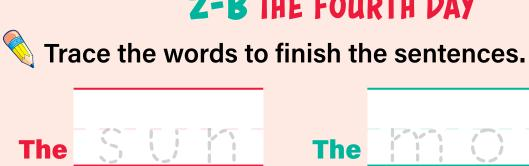








2-B THE FOURTH DAY

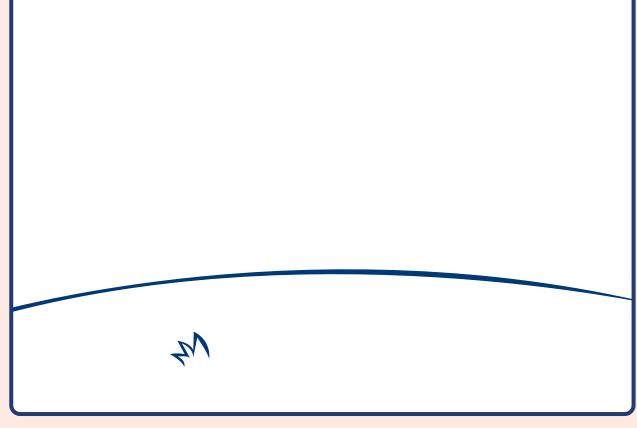


watches over the day.

and stars watch over the night.

Finish the picture by drawing the things below.





2-C THE ORDER IN NATURE

Nraw a line from each season to its picture.

SPRING SUMMER FALL WINTER



- Complete the sentences by marking the boxes. Mark all the boxes that are true for you.
 - My favorite season is . . .

o My lavorite season is i.i.						
Spring. Summer. Fall. Winter.						
During my favorite season						
☐ I feel warm. ☐ I see many green plants.						
☐ I feel cold. ☐ I see lots of snow.						
☐ I go to school. ☐ I play in fallen leaves.						


LESSON 3 GOD CREATES ANIMALS

3-A THE FIFTH DAY



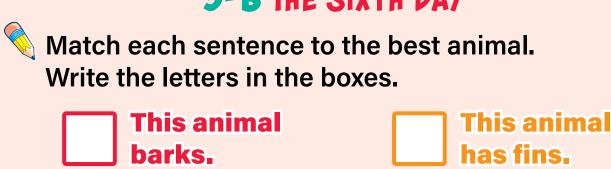
Follow the instructions to complete the picture.

- Draw two birds in the tree.
- Draw three fish in the river.
- Finish coloring the picture.






3-B THE SIXTH DAY





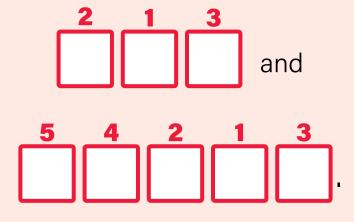




Use the code to finish the sentence.



On the sixth day, God also made



3-C ALL KINDS OF LIFE

