

LESSON 1 OUR AMAZING GOD


1-A OUR POWERFUL GOD

God made many beautiful things, like butterflies.











1-B OUR RIGHTEOUS GOD

God wants us to be **kind** and **true**. God does not want us to sin.


















1-C OUR LOVING GOD


No each picture, find the letter and circle it.




What do the letters spell? Trace the letters.






























What do the letters spell? Trace the letters.



LESSON 2 **CREATION**

2-A GOD MAKES THE WORLD





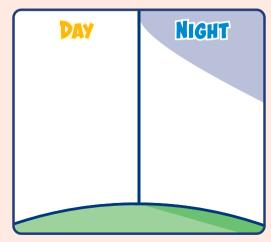


In the DAY, draw the sun and 2 clouds.





• In the **NIGHT**, draw the **moon** and **3 stars**.





Draw the things below to complete the picture.





In the PAY, draw the sun and 2 clouds.



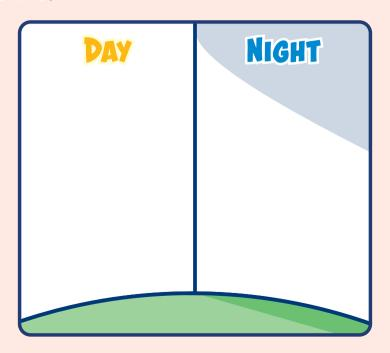


• In the NIGHT, draw the moon and 3 stars.






In the PAY, draw the sun and 2 clouds.








In the PAY, draw the sun and 2 clouds.



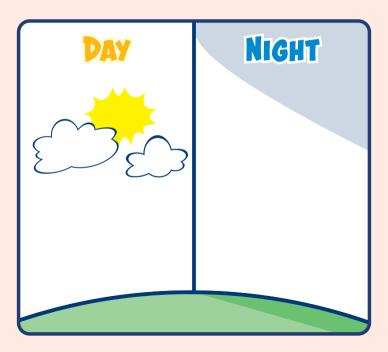





In the PAY, draw the sun and 2 clouds.




In the NIGHT, draw the moon and 3 stars.



In the NIGHT, draw the moon and 3 stars.



In the NIGHT, draw the moon and 3 stars.



2-B GOD FILLS THE WORLD

Cut out the things that God created. Then glue each picture in the right box.



9

Cut out the things that God created. Then glue each picture in the right box.


DAY 1

LIGHT AND DARK DAY 2

SKY AND CLOUDS




Cut out the things that God created. Then glue each picture in the right box.





Cut out the things that God created. Then glue each picture in the right box.




LAND AND PLANTS



SUN, MOON, AND STARS

DAY 4

SUN, MOON, AND STARS



DAY 4



BIRDS AND FISH

DAY 6

LAND ANIMALS





LAND ANIMALS



DAY 6



2-C WORK, PLAY, AND REST

Trace the words to finish the sentences. Finish coloring the pictures.

When I work, I can do my





When I play, I can

share.



When I rest, I can thank





Trace the words to finish the sentences. Finish coloring the pictures.

When I work, I can do my





When I play, I can



When I rest, I can thank





LESSON 3 **ADAM AND EVE**

3-A THE FIRST MAN AND WOMAN



Trace the words to finish the sentences.

The first man was called

The first woman was called







- How many people are in the picture?
- How many animals are in the picture?





Trace the words to finish the sentences.

The first man was called



The first woman was called





- How many people are in the picture?
 1
 2
 3
- How many animals are in the picture?





- How many people are in the picture?
- How many animals are in the picture?





- How many people are in the picture?
- How many animals are in the picture?






3-B THE FIRST SIN



- Finish the picture of the Tree of Knowledge.
 - Trace the **outside** of the tree.
 - Draw 2 more pieces of fruit in the tree.
 - Draw a snake in the tree.






Finish the picture of the Tree of Knowledge.

- Trace the **outside** of the tree.
- Draw 2 more pieces of fruit in the tree.
- Draw a snake in the tree.

Trace the **outside** of the tree.



• Trace the **outside** of the tree.



Draw 2 more pieces of fruit in the tree.



Draw 2 more pieces of fruit in the tree.



Draw a snake in the tree.



Draw a snake in the tree.



3-C OBEY OR DISOBEY



No praw √ near the children obeying the rules.

Draw X near the children disobeying the rules.



















Note: Note:

Draw X near the children disobeying the rules.





Don't kick others.







Don't touch toys in the store.



Don't kick others.












Don't kick others.













Share your toys.












Share your toys.





Play nicely on the swings.

